

# **RESEARCH OUTPUTS / RÉSULTATS DE RECHERCHE**

## Towards a unified study of multiple stressors

Orr, James A.; Vinebrooke, Rolf D.; Jackson, Michelle C.; Kroeker, Kristy J.; Kordas, Rebecca L; Mantyka-Pringle, Chrystal; Van den Brink, Paul J.; De Laender, Frederik; Stoks, Robby; Holmstrup, Martin; Matthaei, Christoph D.; Monk, Wendy A.; Penk, Marcin R.; Leuzinger, Sebastian; Schäfer, Ralf B.; Piggott, Jeremy J. Published in: Proceedings of the Royal Society B: Biological Sciences

DOI: 10.1098/rspb.2020.0421

Publication date: 2020

Document Version Peer reviewed version

#### Link to publication

Citation for pulished version (HARVARD):

Orr, JA, Vinebrooke, RD, Jackson, MC, Kroeker, KJ, Kordas, RL, Mantyka-Pringle, C, Van den Brink, PJ, De Laender, F, Stoks, R, Holmstrup, M, Matthaei, CD, Monk, WA, Penk, MR, Leuzinger, S, Schäfer, RB & Piggott, JJ 2020, 'Towards a unified study of multiple stressors: divisions and common goals across research disciplines', Proceedings of the Royal Society B: Biological Sciences, vol. 287, no. 1926, 20200421. https://doi.org/10.1098/rspb.2020.0421

#### **General rights**

Copyright and moral rights for the publications made accessible in the public portal are retained by the authors and/or other copyright owners and it is a condition of accessing publications that users recognise and abide by the legal requirements associated with these rights.

- Users may download and print one copy of any publication from the public portal for the purpose of private study or research.
- You may not further distribute the material or use it for any profit-making activity or commercial gain
   You may freely distribute the URL identifying the publication in the public portal ?

#### Take down policy

If you believe that this document breaches copyright please contact us providing details, and we will remove access to the work immediately and investigate your claim.

1	Title:	Towards a Unified Study of Multiple Stressors: Divisions and Common Goals Across	
2	Resear	rch Disciplines	
3			
4	Autho	ors: James A. Orr1, Rolf D. Vinebrooke2, Michelle C. Jackson3, Kristy J. Kroeker4,	
5	Rebec	ca L. Kordass, Chrystal Mantyka-Pringle6,7, Paul J. Van den Brink8,9, Frederik De	
6	Laender10, Robby Stoks11, Martin Holmstrup12, Christoph D. Matthaei13, Wendy A. Monk14,		
7	Marcin	n R. Penkı, Sebastian Leuzinger15, Ralf B. Schäfer16, Jeremy J. Piggott1	
8			
9			
10	Institu	itional Affiliations:	
11	1.	School of Natural Sciences, Trinity College Dublin, The University of Dublin, Dublin,	
12		Ireland	
13	2.	Department of Biological Sciences, University of Alberta, Edmonton, Alberta, Canada	
14	3.	Department of Zoology, University of Oxford, Oxford, UK	
15	4.	Ecology and Evolutionary Biology, University of California Santa Cruz, Santa Cruz,	
16		California, USA	
17	5.	Department of Life Sciences, Imperial College London, Silwood Park Campus,	
18		Berkshire, UK	
19	6.	School of Environment and Sustainability, University of Saskatchewan, Saskatoon,	
20		Saskatchewan, Canada	
21	7.	Wildlife Conservation Society Canada, Whitehorse, YT, Canada	
22	8.	Aquatic Ecology and Water Quality Management Group, Wageningen University,	
23		P.O. Box 47, 6700 AA Wageningen, The Netherlands	
24	9.	Wageningen Environmental Research, P.O. Box 47, 6700 AA Wageningen, The	
25		Netherlands	

26	10. Research Unit of Environmental and Evolutionary Biology, Namur Institute of
27	Complex Systems, and Institute of Life, Earth, and the Environment, University of
28	Namur, Rue de Bruxelles 61, 5000 Namur, Belgium
29	11. Evolutionary Stress Ecology and Ecotoxicology, University of Leuven, Leuven,
30	Belgium
31	12. Department of Bioscience, Aarhus University, Silkeborg, Denmark
32	13. Department of Zoology, University of Otago, Dunedin, New Zealand
33	14. Environment and Climate Change Canada at Canadian Rivers Institute,
34	Faculty of Forestry and Environmental Management, University of New Brunswick,
35	Fredericton, New Brunswick, Canada.
36	15. Institute for Applied Ecology, Auckland University of Technology, Auckland, New
37	Zealand
38	16. Quantitative Landscape Ecology, iES - Institute for Environmental Sciences,
39	University Koblenz-Landau, Landau in der Pfalz, Germany
40	
41	Keywords: Multiple Stressors, Global Change Factors, Multiple Drivers, Synergism,
42	Antagonism, Combined Effects
43	
44	
45	
46	
47	
48	
49	
50	

## 51 Abstract:

52 Anthropogenic environmental changes, or 'stressors', increasingly threaten biodiversity and 53 ecosystem functioning worldwide. Multiple-stressor research is a rapidly expanding field of 54 science that seeks to understand and ultimately predict the interactions between stressors. 55 Reviews and meta-analyses of the primary scientific literature have largely been specific to 56 either freshwater, marine or terrestrial ecology, or ecotoxicology. In this cross-disciplinary 57 study, we review the state of knowledge within and among these disciplines to highlight commonality and division in multiple-stressor research. Our review goes beyond a description 58 59 of previous research by using quantitative bibliometric analysis to identify the division 60 between disciplines and link previously disconnected research communities. Towards a 61 unified research framework, we discuss the shared goal of increased realism through both 62 ecological and temporal complexity, with the overarching aim of improving predictive power. 63 In a rapidly changing world, advancing our understanding of the cumulative ecological 64 impacts of multiple stressors is critical for biodiversity conservation and ecosystem 65 management. Identifying and overcoming the barriers to interdisciplinary knowledge exchange is necessary in rising to this challenge. Division between ecosystem types and 66 67 disciplines is largely a human creation. Species and stressors cross these borders and so 68 should the scientists who study them.

- 69
- 70
- 71 72
- 73

74

#### 76 **1. Introduction**

77 The most severe threats to global biodiversity and ecosystem functioning are anthropogenic environmental changes, or "stressors," such as habitat loss, climate change, pollution and 78 79 invasive species (1, 2). These stressors often interact in complex and unexpected ways (3-6). 80 Multiple-stressor research seeks to understand and predict interactions between stressors. Importantly, due to these interactions the combined effect of two or more stressors is 81 82 frequently more than (synergistic) or less than (antagonistic) expected based on their 83 individual effects (7, 8). The study of multiple stressors is not a novel pursuit in science; toxicologists, and later ecotoxicologists, have been identifying the combined impact of 84 multiple chemical stressors on individual organisms or populations for almost a century (9, 85 86 10). Multiple-stressor research has now expanded to more diverse stressor combinations and 87 has become a prominent feature of global change biology. Consequently, the concepts and 88 terms used in the multiple-stressor literature have become common in mainstream biology. 89

Aquatic, terrestrial, and ecotoxicological investigations into multiple stressors differ greatly in 90 91 their approach. In the freshwater and marine ecology literature, numerous studies have 92 measured biological responses to specific stressor combinations (3, 5). Such work has been 93 conducted across the globe, from the Arctic (11) to the Antarctic (12), and has focused on 94 virtually all taxonomic groups, including bacteria (13), algae (14), invertebrates (15), 95 amphibians (16), and fish (17). Parallel to this research, and with almost no lateral exchange, 96 the effects of multiple stressors on ecosystems have been the focus of many terrestrial experiments (18-20). Contrary to the freshwater and marine literature, the response variables 97 98 of interest in terrestrial studies are mostly the fluxes and pools of matter such as water, 99 carbon, nitrogen or other nutrients. Another discipline that has dealt with impacts of multiple 100 stressors is ecotoxicology, which focuses on the effects of chemical pollutants and their

interactions with other stressors (6, 21, 22). Although freshwater, marine and terrestrial
subdisciplines exist within ecotoxicology, they share a basic scientific foundation (e.g.
methods, journals and conferences), which merits their aggregation as one discipline in this
review.

105

Regardless of differing approaches, the underpinning concepts of multiple-stressor research 106 107 are similar across the different disciplines. Despite this, exchange and cross-fertilization of 108 ideas and conceptual models has been limited. For example, the co-tolerance concept (23), a 109 number of stressor interaction classification systems (e.g., 7), and various null models 110 predicting the combined effect of stressors (e.g., 24, 25) have virtually escaped the terrestrial 111 ecology community (4, 18, 26). Moreover, models and methods developed in the context of 112 ecotoxicology have largely been ignored in aquatic and terrestrial ecology (27). Even reviews 113 and meta-analyses of the multiple-stressor literature have primarily been specific to either 114 freshwater (5), marine (3) or terrestrial systems (18), or to ecotoxicology (6) (but see: 28, 29). 115

116 Differences in terminology attest to the disconnection of freshwater, marine and terrestrial 117 ecologists, as well as ecotoxicologists, from each other. For example, while the terms 118 "stressors", "antagonism" and "synergism" are common within the freshwater, marine and 119 ecotoxicology literature (5, 24, 30), many terrestrial and some marine ecologists often use the terms "drivers/factors", "dampening" and "amplification", respectively (18, 26, 31, 32). Other 120 121 terms such as "cumulative effects", "combined effects", "net effects" or "interactive effects" are used across all disciplines, but without consistent definitions (3, 33, 34). The pre-existing 122 123 separation among scientific disciplines further contributes to this division in multiple-stressor 124 research, exemplified by how ecologists tend not to cite work carried out in systems different 125 from their own (35, 36).

127	A better exchange between the different disciplines studying multiple stressors would be
128	highly desirable. The separation of disciplines, including inconsistency in the terminology,
129	hampers progress in multiple-stressor research because scarce resources are wasted due to the
130	parallel development of similar methods and tools in different disciplines. Equally,
131	incomplete literature searches and meta-analyses create an ignorance of the complete
132	evidence, which can mislead research directions, impede the spread of ideas and slow down
133	development of overarching theoretical concepts. In this cross-disciplinary review we use
134	quantitative bibliometric analysis to identify and illustrate the division between multiple-
135	stressor researchers from different disciplines, we discuss qualitative differences in methods and
136	terminology between the disciplines, and we provide a common glossary to harmonise concepts
137	and terminology. Subsequently, we identify and discuss three common research goals that all
138	multiple-stressor researchers share towards a unified research framework, specifically: (i)
139	increased ecological complexity, (ii) increased temporal scale and realism, with the overarching
140	aim of (iii) improving predictive power.
141	
142	
143	2. Bibliometric Analysis
144	2.1 Methods
145	Using terms identified during our cross-discipline review we performed a search of the ISI
146	Web of Knowledge database (https://apps.webofknowledge.com) to collect publications from
147	the multiple-stressor literature (SM1). Next, we constructed citation networks where nodes
148	represent specific publications and links indicate a citation between connected publications.

149 Clustering algorithms and citation analysis were used to group publications that cite each

150 other more than they cite other publications in the same network (37). To enhance visibility,

151 only the most influential publications (top 300 most cited) were used to construct the citation 152 networks. Given that this was biased towards marine and freshwater publications, the 25 next 153 most highly cited terrestrial and ecotoxicological publications were added to ensure a similar 154 number of publications across disciplines. The largest connected network (150 publications: 155 SM2) from this pool of 350 publications was selected, ignoring publications outside the 156 multiple-stressor literature. We also created term networks, based on the 150 multiple-stressor 157 publications, using text-mining techniques to identify different clusters of terminology. The 158 publications and terms were manually assigned to one of the disciplines. For details on the 159 bibliometric analysis, see SM2.

160

#### 161 **2.2 Results**

162 A citation network of 150 publications from the multiple-stressor literature with colours 163 representing clusters emerged from our analysis (SM3). The size of the nodes was based on 164 the number of citations normalized by age of publication. When the size of the nodes was 165 based on the number of links in the network, emphasis was put on different nodes (SM4). 166 Supplementing our networks with additional publications reduced a bias in terms of nodes but 167 may not have reduced a bias in terms of links (citations); on average the freshwater and marine 168 publications had more citations than publications from the other disciplines. Consequently, we 169 constructed larger networks using a lower common threshold of citations resulting in networks 170 based on the 500, 1000, 1500 and 2000 most highly cited publications (SM5). Although these 171 larger networks are much more difficult to read, clustering patterns similar to SM3 are 172 conserved. 173

174

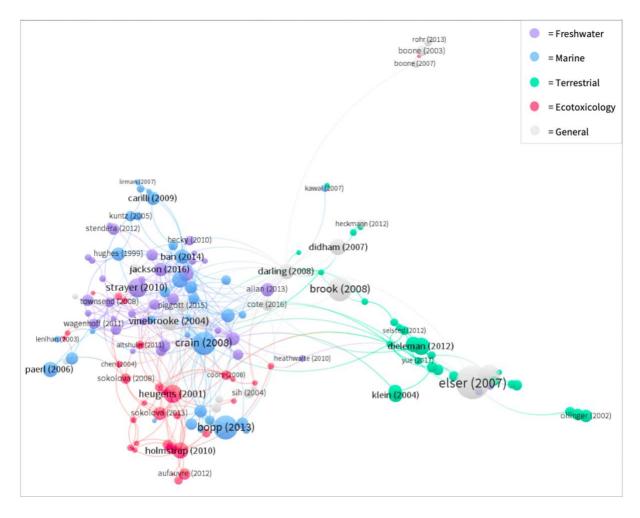


Figure 1: Citation network where the nodes represent publications and the links indicate the presence of a citation between connected publications. The size of the nodes represents the number of citations normalized by age. The distance between nodes is calculated using a citation analysis algorithm which determines the relatedness of items based on the number of times they cite each other. The colours of the nodes and their links represent the disciplines they belong to.

Customizing the colours of the nodes and links to represent the different disciplines reveals the division between disciplines (Figure 1). Some of the key papers in the multiple-stressor literature are cited across disciplines and are found towards the center of the networks (7, 8, 23, 28, 29). Although the freshwater, marine and ecotoxicology literature clearly have their own clusters, these disciplines substantially overlap (particularly freshwater and marine). In

189 contrast, the terrestrial publications form a distinct cluster that is only connected to the rest of
190 the network via five key nodes, which are mostly meta-analyses or reviews (18, 28, 29, 34,
191 38).

192

A heat map was produced to quantify the division between disciplines in the citation networks
(SM6). The terrestrial publications are found almost exclusively in cluster 1 (82.8%) of the
citation network (SM3). The ecotoxicological publications are found primarily in cluster 4
(54.8%). The freshwater publications are found primarily in clusters 2 (44.1%) and 6 (23.5%).
The marine publications are well represented in all clusters in the network except for clusters
1 and 4.

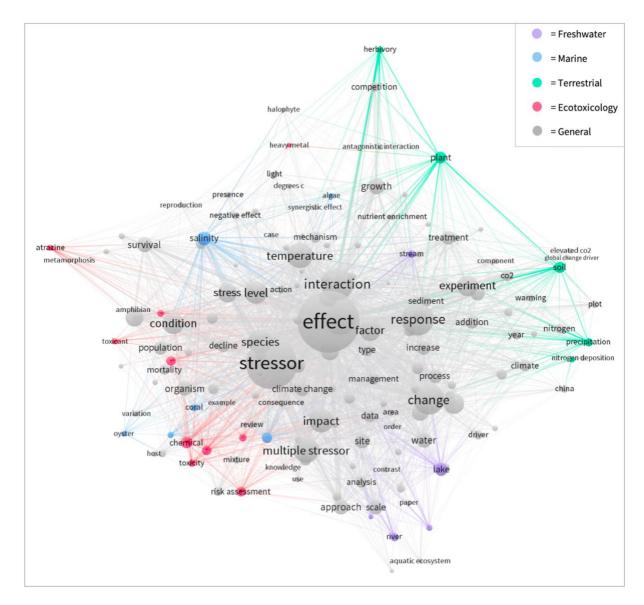
199

200 In the term network, nodes towards the center of the network (e.g. effect, interaction, 201 response) are used by all multiple-stressor researchers, whereas some nodes at the edges of 202 the network are discipline-specific (Figure 2). The coloured nodes have been assigned to 203 specific disciplines to outline the approximate location of disciplines in the network (full list 204 of terms in SM7). These coloured terms act as markers against which the location of general 205 terms of interest can be compared. For example, the term "multiple stressor" is found towards 206 the edge of the network near freshwater, marine and ecotoxicological terms; it is on the 207 opposite side of the network from where the terrestrial terms are. Similarly, the term "global 208 change driver" is found among the terrestrial terms and away from the terms specific to the 209 other disciplines.

210

211

212



*Figure 2:* Term network constructed using text-mining techniques with the publications from

216 the citation networks (Figure 1) as source documents. Terms that occurred at least 10 times

217 were included. The size of the nodes represents the frequency of a term and the links

218 represent co-occurrence. The colours of the nodes and their links represent the disciplines

- *they are associated with.*

#### 224 **3.** Synthesis

225 As well as bibliometric analysis, a review of the literature was carried out to investigate how 226 disciplines differ in their study of multiple stressors (summarized in SM8). Our aim was to 227 compare the predictor and response variables, methods and key findings from meta-analyses 228 of multiple-stressor research across disciplines. One of the key findings from our review was 229 that multiple-stressor researchers from different disciplines, despite studying fundamentally 230 the same phenomena, are using different terminology for predictor variables and interactions. 231 Equally, the most common predictor and response variables studied differ among disciplines 232 (Table 1), which likely reflects alternative perspectives on which stressors are most important 233 (36).

234

235 Another difference between and within disciplines is how researchers define a stressor. Many 236 researchers associate stress with a negative biological response (23, 39) but others argue that 237 the effect of any stressor is context dependent and can be positive or negative (7, 29, 40). For 238 example, all common stressors (predictor variables) listed in Table 1 can cause positive or 239 negative effects depending on the study species or the response variable. Another element to 240 consider is whether a stressor can be natural, or only anthropogenic. Some researchers keep 241 the definition as broad as possible (29, 41) whereas others state that what separates a stressor 242 from a "driver", "factor" or "disturbance" is that it is anthropogenic (7, 42). For the latter 243 definition, it is important to note that natural factors such as predation or herbivory can 244 become stressors under human modification.

245

246

# 248 *Table 1:* Comparison of multiple-stressor research across freshwater, marine and terrestrial

# 249 *ecology and ecotoxicology.*

Discipline	Terminology for	Terminology for	Common predictor	Common	Key references
	predictor variables	interactions	variables	response variables	
Freshwater	Stressor	Additive	Increased temperature	Population metrics	(5, 43, 44)
		Synergistic	Altered flow	Functional traits	
		Antagonistic	Nutrients	Biodiversity	
		Reversal	Toxicants		
			Habitat modification		
			Invasive species		
Marine	Stressor	Additive	Increased temperature	Physiology	(3, 30, 45)
	Driver	Synergistic	Acidification	Population metrics	
		Antagonistic	Pollutants	Functional traits	
			Nutrients	Biodiversity	
			High/low salinity		
			Hypoxia		
			Habitat modification		
Terrestrial	Factor	Additive	Increased temperature	Fluxes and pools of	(18, 34, 46)
	Driver	Synergistic	Increased CO <sub>2</sub>	elements,	
		Antagonistic	Land use change	compounds and	
		Dampening	Nutrient modification	nutrients	
		Amplifying	Altered precipitation	Productivity	
		Counteracting	Invasive species	Biodiversity	
Ecotoxicology	Stressor	Additive	Toxicants	Physiology	(6, 22, 24)
	Toxicant	Synergistic	Increased temperature	Population metrics	
	Toxic chemical	Antagonistic	Salinization	Biodiversity	
			Drought		
			Pathogens or		
			predators		

250

251

252 There is a clear division between terrestrial researchers, who tend not to use the term

253 "stressor", and the rest of the multiple-stressor community. Terrestrial ecology has provided

crucial evidence of the combined effect of stressors, but the language used leads to multiple-

stressor meta-analyses missing these studies. That is because rather than using the common

256 terminology of multiple-stressor research (e.g., stressor, antagonism or synergism), some 257 studies only refer to the specific factors examined and describe effects as "dampening", 258 "amplifying" or "counteracting forces" (26, 46, 47). For example, in Darling and Côté's (28) 259 meta-analysis of factorial experiments examining the effects of multiple stressors on animal 260 mortality in freshwater, marine and terrestrial communities the keywords used in their search 261 included "synergy", "antagonism" and "stress" but lacked "amplifying", "dampening" or 262 "factor/driver". Potentially as a result of this, only four of the 112 experiments in the meta-263 analysis were conducted with terrestrial organisms (excluding amphibians) (28). Hence, meta-264 analyses are useful in that they can identify knowledge gaps and pose new questions, but they 265 reinforce division between disciplines when restricted to certain search terms. Another 266 potential issue is that the same word can have different meanings or connotations in different 267 disciplines, although this is difficult to quantify. For example, the word "stressor" is often 268 associated with negative effects, whereas some researchers, particularly from aquatic 269 disciplines, employ a more neutral interpretation (7, 29, 40). This highlights the potential 270 importance of metaphors in creating barriers between disciplines.

271

272 As a result of the division between these research communities, certain ideas or approaches 273 can become confined to different disciplines. For example, the terminology and concept of 274 global versus local stressors is often mentioned in the marine literature (14, 48, 49) but is 275 rarely discussed elsewhere. Similarly, it seems that only freshwater ecologists use the term 276 "reversals" when one stressor reverses the effect of another (5). For instance, Christensen et 277 al. (38) found that a positive effect of acidification on phytoplankton became negative when 278 warming was introduced. Ecotoxicologists have developed considerable theory on null model 279 selection (24, 50), which is only now being introduced to other communities of multiple-280 stressor research (27). Novel concepts and approaches do not need to be (re-)discovered

- 281 multiple times and all disciplines would benefit from a mutual exchange of ideas. We provide
- a glossary of terms (Table 2), with synonyms grouped, as a step towards the unification of
- 283 multiple-stressor research.
- 284
- 285 *Table 2:* Glossary of widely used terms and concepts in multiple-stressor research. When
- 286 *multiple terms are grouped together we consider them synonyms.*

Terms/Concepts	Our Definition	Source
Stressor Factor Driver	Any natural or anthropogenic variable that causes a quantifiable change, irrespective of its direction (increase or decrease), in a biological response. However, many researchers associate the term "stressor" with an anthropogenic variable that has a negative impact.	(29)
Multiple Stressors	Two or more co-occurring or sequential stressors.	n/a
Combined effect Cumulative effect Net effect	The aggregate effect of multiple stressors and their interactions.	n/a
Stressor Interaction	Modification of a stressor's intensity or the sensitivity of an organism or ecosystem towards this stressor by another stressor or multiple other stressors. Thus, the term refers to the interaction between stressors in the real world. By contrast, concepts such as the multiplicative null model rely on mathematical interactions that do not necessarily imply interactions in the real world. Not to be confused with biotic interactions among organisms.	(27)
Additive	When the combined effect of multiple stressors is equal to the sum of their individual effects, i.e. no interaction effect.	(8)
Antagonistic Dampening Counteracting	Interactions between stressors that result in a lesser combined effect than that predicted by a null model (i.e. an interaction between stressors making their observed net effect less than expected).	(27)
Synergistic Amplifying	Interactions between stressors that result in a greater combined effect than that predicted by a null model (i.e. an interaction between stressors making their observed net effect more than expected).	(27)
Reversal	Interactions that result in the combined effect of two stressors being opposite in direction (negative or positive) from that of the sum of their single effects.	(5)
Null Models	A model that predicts the combined effect of multiple stressors assuming the absence of interactions among stressors as defined above. However, some null models contain mathematical interactions to capture stochastic aspects in the action of two stressors, for example the multiplicative null model.	(27)

Ecological Surprises	Scenarios where the mechanisms of stressor interactions are not understood and predictions based on null models fail.	(51)
Discipline	A field of science that is represented by specific journals and conferences and consequently establishes a community of scientists. Disciplines are typically taught and researched separately as part of higher education.	n/a

288

#### **4. Towards a Unified Research Framework**

290 Despite the division between disciplines described above, all multiple-stressor researchers 291 share the same goals. Elements of these common goals have been identified before but are 292 scattered across the literature in both primary research and reviews. Here we integrate and 293 develop on these shared research goals of increased (i) ecological complexity, (ii) temporal 294 scale and realism, and (iii) prediction. Our conceptual framework offers a future direction for 295 multiple-stressor research (Figure 3). Greater interdisciplinary knowledge-exchange, 296 facilitated by this review, is a key component of this framework. 297 298 **4.1 Ecological Complexity** 

299 Multiple-stressor research needs to shift its focus towards higher levels of biological

300 organization as ecosystem managers are primarily interested in the effect of stressors on

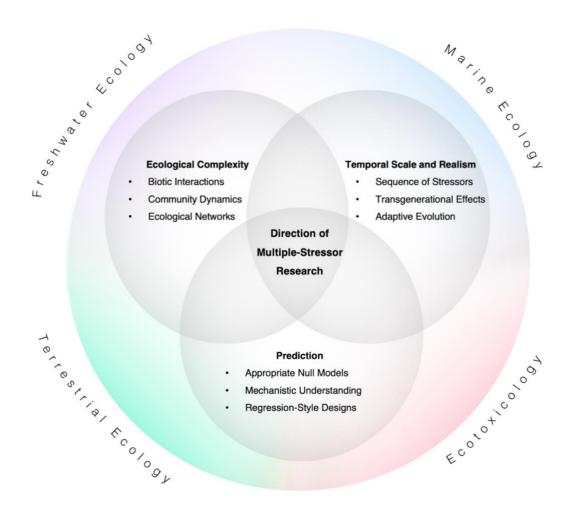
301 communities and ecosystems (25, 51). Researchers have called for this increase in ecological

302 complexity in freshwater (52, 53), marine (31, 54) and terrestrial (26) ecology as well as in

303 ecotoxicology (55). A key question is to what extent species interactions explain statistical

304 interactions between stressors themselves at the community and ecosystem level.

305



308 *Figure 3:* An integrative conceptual framework of research goals shared by all disciplines,
309 highlighting the future direction of multiple-stressor research.

310

311 Several different approaches have been taken to evaluate the roles of species interactions and 312 level of organisation in responses to multiple stressors. For example, in their review of 171 313 multiple-stressor studies in marine and coastal ecosystems, Crain et al. (3) found that 314 synergism was most common in population-level studies, but antagonism was most common in community-level studies. Similarly, Côté et al. (29) found that synergism became less 315 316 common as biological scale increased in their quantitative review across disciplines. 317 However, Jackson et al. (5) found no significant difference in the frequencies of interaction 318 types at the different biological levels in their review of freshwater studies. Moving beyond this "vote-counting" approach, researchers have conducted specific experimental (56, 57) and 319

modelling (58, 59) research on this topic. For example, Galic *et al.* (58) used population
models to show that hypothetical stressors with different modes of action primarily interacted
antagonistically at the individual level but synergistically at the population level.

323

324 Some theory has been developed to predict the impacts of multiple stressors at higher levels 325 of organisation (25, 51). De Laender (51) showed how competition for common resources can 326 lead to both synergistic and antagonistic effects of multiple stressors on species richness. In 327 general, the combined effect of multiple stressors can be amplified at the community level 328 when stressors act on influential groups such as keystone species or ecosystem engineers (41, 329 60). Likewise, biotic interactions can mitigate the effect of stressors (e.g., 61, 62). For 330 example, a modelling study showed that negative interactions among species (e.g., 331 competition) increased the net negative effects of external stressors on community-level 332 properties while positive species interactions (e.g. mutualism) lessened negative impacts (40). 333 334 Interspecific interactions may themselves change after exposure to stressors. For example, 335 stressors may influence resource competition (63) and may change the susceptibility of hosts 336 to pathogens and parasites (64, 65). Equally, stressors can alter the trophic relationships of 337 species (56, 66). Schrama et al. (67) applied multiple pesticides to pond mesocosms and used 338 stable isotope analysis to show that these stressors and their interactions modified the flow of 339 energy through the food web by inducing shifts in trophic links. Furthermore, biotic 340 interactions can themselves act as stressors and consequently interact with other stressors. For 341 instance, the interactions between climate change and ungulate herbivory modulate effects on 342 forest ecosystems (e.g., 68).

343

The importance of biotic interactions in understanding the effects of stressors highlights the
need for an ecological network approach towards multiple-stressor studies (69).
Developments in technologies such as DNA metabarcoding and stable isotope analysis are
improving our ability to detect and quantify biotic interactions (70, 71). With these
technologies, multiple-stressor researchers will be able to clarify to what degree biotic
interactions mediate the statistical interactions between stressors and to ultimately determine
how we understand and predict the effects of multiple stressors.

351

## 352 4.2 Temporal Scale and Realism

353 The combined effects of stressors depend on various, largely overlooked, factors related to 354 different time scales (29, 30). At the time scale within one generation, several temporal 355 factors have been identified that may determine responses to multiple stressors. First, the 356 sequence of exposure to stressors may be crucial. For example, the order of exposure of two 357 toxicants determined their combined effect on Gammarus pulex (72). Here, if species' 358 responses to stressors are negatively correlated, sequence of exposure may be more important 359 than if their responses are positively correlated (23). Specifically, if paired stressors each 360 exert a different effect on species, order of exposure may be more important than if their 361 effects are redundant. Second, the time interval between stressors may influence their 362 combined impact. Gunderson et al. (30) developed a conceptual framework that predicts the 363 interaction type between sequential exposure to two stressors to be additive when the time 364 interval between exposure is long, but synergistic when time interval is short. Notably, there 365 may also be a time lag between the simultaneous exposure to two stressors and the synergistic 366 effect. For example, combined exposure to both warming and a pollutant in the larval stage of 367 a damselfly generated a strong synergistic effect across metamorphosis by reducing adult 368 lifespan (73). Interactions between stressors can also depend on the developmental stage of an

organism. Indeed, interactive effects may change, and even reverse, throughout ontogeny.
Przeslawski *et al.* (45) showed in a meta-analysis of marine organisms that the combination of
thermal and salinity stress was more likely to be synergistic for embryonic than for larval life
stages, yet the opposite pattern occurred between thermal and pH stress. Few studies,
however, have tested variation in interactions across developmental stages within the same
species (but see: 74).

375

376 At the time scale of a few generations, little is known about how the interaction type between 377 stressors in offspring depends on the exposure of the parents to those stressors. As a rare 378 example, a synergistic interaction between warming and a pollutant was detected in the 379 mosquito *Culex pipiens* both in the parents and in the offspring of parents exposed to none or 380 a single stressor. By contrast, an additive effect was present in the offspring of parents 381 exposed to both stressors simultaneously, because in this condition the pesticide was already 382 more lethal at the lower temperature (75). At the time scale of tens of generations, the 383 evolution of adaptation to a stressor may shape tolerance to subsequent stressors because of 384 pleiotropic effects where the same set of genes contributes to tolerance against different 385 stressors. This may cause co-tolerance where the acquisition of genetic adaptation to one 386 stressor increases tolerance to another (76), which is likely as genetic mechanisms of 387 tolerance to stressors are often conserved (77). Yet, pleiotropic effects may also be 388 antagonistic resulting in adaptive evolution to one stressor actually reducing tolerance to a 389 second (78). It is important to note that adaptation (79) and acclimatization (80) to a stressor may come at a fitness cost. Finally, at a time scale of hundreds of generations, evolution of 390 391 thermal tolerance of a damselfly most likely resulted in the synergistic interaction between 392 warming and a pollutant in high-latitude populations to become additive in low-latitude 393 populations (81).

395 Experiments should attempt to use realistic timing of stressors over meaningful timescales 396 (e.g., 82), but this can be impractical, and observational studies may need to fill this gap (83). 397 Furthermore, certain stressors, for example nitrogen deposition (84), accumulate over time, 398 which can delay ecological effects and further complicate multiple-stressor predictions. 399 Importantly, the background variation under ambient conditions needs to be considered: a 400 recent example from plant communities showed that ambient changes may actually outweigh 401 the impact of stressors over time (85). Understanding if and how interactions between stressors can change over time is a goal shared by all disciplines. 402

403

#### 404 **4.3 Prediction**

405 The ultimate goal of multiple-stressor research is prediction of the combined effect of 406 stressors. This would allow for the incorporation of multiple-stressor research into a risk 407 assessment framework (86). Over the past twenty years a vast amount of research has been 408 conducted to test the effects of specific combinations of stressors on specific response 409 variables. However, very few, if any, general patterns have emerged from meta-analyses (3-6, 410 17, 18). This approach to studying multiple stressors, calculating proportions of interaction 411 types across different environments, conditions and responses, does not improve our 412 predictive capacity of multiple stressors for a variety of reasons, including the existence of a 413 publication bias towards synergism (29). Furthermore, the results are often context-dependent 414 (41) and prevent generalization, apart from the fact that non-additivity between stressors is 415 common.

416

417 To advance research of multiple stressors, there is a need to move beyond comparing418 proportions of interaction types and shift focus towards improving our mechanistic

understanding of stressor interactions. A shift towards regression-style experimental designs 419 420 would enhance our understanding of stressor-response relationships, thus increasing our 421 ability to predict threshold responses (87, 88). When predicting the combined effects of 422 multiple stressors, it is important to consider both the modes of action of stressors and their 423 interactions. For example, the similarity or dissimilarity of stressors' modes of action may 424 reveal important information about how they may interact (8, 23). Equally, according to Boyd 425 and Brown (31), there are multiple modes of interaction between stressors at the physico-426 chemical, organismal, and ecosystem levels. This concept, of statistical interactions between 427 stressors occurring as a result of interactions between stressors at different scales, is gaining 428 more attention (e.g., 41, 54).

429

430 A major issues that needs to be resolved is the use of null models. The additive null model has 431 been widely used, but also widely criticized for being inappropriate in many scenarios (29). 432 For example, it is biased towards antagonism when metrics with a fixed boundary, such as 433 mortality, are used as response variables (8, 17). Many null models can be useful for multiple-434 stressor researchers, including both established models from the ecotoxicological literature 435 and new developments such as the Stress Addition Model (24) and the Compositional Null 436 Model (25). Researchers need to be aware of the different null models available and their 437 association with statistical tests (55). A recent framework for a mechanistic basis to null 438 model selection aims to facilitate a shift towards a more predictive approach (27). The 439 objective is to use null models that accurately predict the combined effects of stressors. "Ecological surprises" arise when our null models are wrong, and researchers are unable to 440 441 explain why. Debate over null models and the emerging publications have almost entirely 442 bypassed the terrestrial global change research community, even though such considerations 443 could influence the interpretation of some of their findings considerably. Predicting the

impacts of multiple stressors is a common goal shared by all disciplines, and achieving this
goal is vital for the sustainable management of resources and for the conservation of
biodiversity and ecosystem services.

447

#### 448 **5.** Conclusions

Multiple-stressor researchers from different disciplines are clearly separated. This was 449 450 identified during our cross-disciplinary review and was confirmed using bibliometric analysis. 451 The use of different terminology for predictor variables and for interactions between those 452 variables has reinforced this separation. Common terminology, or at least awareness of the different terms in online searches and meta-analyses, would greatly enhance cross-453 454 disciplinary collaboration and would encourage the integration of multiple-stressor research 455 into mainstream ecology. In fact, our conclusion that researchers should be aware of 456 terminology from different disciplines applies to all ecological research.

457

458 In future work, researchers should consider multiple-stressor literature from other disciplines 459 for guidance on methods and analyses. Authors of primary research should include multiple 460 terms in their keyword section to enhance the visibility of their research. However, limits on 461 the number of keywords in journals may incentivize authors to only use keywords relevant to 462 their own discipline. Meta-analyses of the multiple-stressor literature should consider the 463 broader range of terminology identified in this review (see common glossary: Table 2) and, 464 where possible, be repeated to include relevant but previously missed studies. Multiple-465 stressor research is moving forward with all disciplines converging towards the same 466 common goals, and the time is ripe for a unified approach. Division between ecosystem types 467 and disciplines is largely a human creation. Species and stressors cross these borders, and so 468 should the scientists who study them.

469	Acknowledgements:		
470	This manuscript is the product of a cross-disciplinary workshop, StressNet, intended to bridge		
471	the gaps among the different disciplines studying the impacts of multiple stressors.		
472			
473			
474	Funding:		
475	J.A.O. was funded by an Irish Research Council Laureate Award (IRCLA/2017/112) and		
476	TCD Provost's PhD Award held by J.J.P. during the writing of this review. R.B.S. received		
477	funding for the StressNet workshop from the DFG and the University of Koblenz-Landau.		
478			
479			
480	References:		
481	1. Urban MC. Accelerating extinction risk from climate change. Science.		
482	2015;348(6234):571-3.		
483	2. Dirzo R, Young HS, Galetti M, Ceballos G, Isaac NJ, Collen B. Defaunation in the		
484	Anthropocene. Science. 2014;345(6195):401-6.		
485	3. Crain CM, Kroeker K, Halpern BS. Interactive and cumulative effects of multiple		
486	human stressors in marine systems. Ecology Letters. 2008;11(12):1304-15.		
487	4. Dieleman WI, Vicca S, Dijkstra FA, Hagedorn F, Hovenden MJ, Larsen KS, et al.		
488	Simple additive effects are rare: a quantitative review of plant biomass and soil process		
489	responses to combined manipulations of CO2 and temperature. Global Change Biology.		
490	2012;18(9):2681-93.		
491	5. Jackson MC, Loewen CJ, Vinebrooke RD, Chimimba CT. Net effects of multiple		
492	stressors in freshwater ecosystems: a meta-analysis. Global Change Biology. 2016;22(1):180-		
493	9.		

494 6. Holmstrup M, Bindesbøl A-M, Oostingh GJ, Duschl A, Scheil V, Köhler H-R, et al.
495 Interactions between effects of environmental chemicals and natural stressors: a review.
496 Science of the Total Environment. 2010;408(18):3746-62.

497 7. Piggott JJ, Townsend CR, Matthaei CD. Reconceptualizing synergism and antagonism
498 among multiple stressors. Ecology and Evolution. 2015;5(7):1538-47.

499 8. Folt C, Chen C, Moore M, Burnaford J. Synergism and antagonism among multiple
500 stressors. Limnology and Oceanography. 1999;44(3part2):864-77.

501 9. Bliss C. The toxicity of poisons applied jointly. Annals of Applied Biology.
502 1939;26(3):585-615.

Loewe S, Muischnek H. Über Kombinationswirkungen. Naunyn-Schmiedebergs
Archiv für experimentelle Pathologie und Pharmakologie. 1926;114(5-6):313-26.

505 11. Andersen JH, Berzaghi F, Christensen T, Geertz-Hansen O, Mosbech A, Stock A, et
506 al. Potential for cumulative effects of human stressors on fish, sea birds and marine mammals
507 in Arctic waters. Estuarine, Coastal and Shelf Science. 2017;184:202-6.

Lenihan HS, Peterson CH, Miller RJ, Kayal M, Potoski M. Biotic disturbance
mitigates effects of multiple stressors in a marine benthic community. Ecosphere.
2018;9(6):e02314.

511 13. Salis R, Bruder A, Piggott J, Summerfield T, Matthaei C. High-throughput amplicon
512 sequencing and stream benthic bacteria: identifying the best taxonomic level for multiple513 stressor research. Scientific Reports. 2017;7:44657.

514 14. Strain EM, van Belzen J, van Dalen J, Bouma TJ, Airoldi L. Management of local
515 stressors can improve the resilience of marine canopy algae to global stressors. PLoS One.
516 2015;10(3):e0120837.

517 15. Kaunisto S, Ferguson LV, Sinclair BJ. Can we predict the effects of multiple stressors
518 on insects in a changing climate? Current Opinion in Insect Science. 2016;17:55-61.

519 16. Boone MD, Semlitsch RD, Little EE, Doyle MC. Multiple stressors in amphibian
520 communities: effects of chemical contamination, bullfrogs, and fish. Ecological Applications.
521 2007;17(1):291-301.

522 17. Lange K, Bruder A, Matthaei CD, Brodersen J, Paterson RA. Multiple-stressor effects
523 on freshwater fish: Importance of taxonomy and life stage. Fish and Fisheries. 2018.

524 18. Yue K, Fornara DA, Yang W, Peng Y, Li Z, Wu F, et al. Effects of three global
525 change drivers on terrestrial C: N: P stoichiometry: a global synthesis. Global Change
526 Biology. 2017;23(6):2450-63.

Larsen KS, Andresen LC, Beier C, Jonasson S, Albert KR, Ambus P, et al. Reduced N
cycling in response to elevated CO<sub>2</sub>, warming, and drought in a Danish heathland:
synthesizing results of the CLIMAITE project after two years of treatments. Global Change
Biology. 2011;17(5):1884-99.

531 20. Rillig MC, Ryo M, Lehmann A, Aguilar-Trigueros CA, Buchert S, Wulf A, et al. The
532 role of multiple global change factors in driving soil functions and microbial biodiversity.
533 Science. 2019;366(6467):886-90.

Laskowski R, Bednarska AJ, Kramarz PE, Loureiro S, Scheil V, Kudłek J, et al.
Interactions between toxic chemicals and natural environmental factors—A meta-analysis and
case studies. Science of the Total Environment. 2010;408(18):3763-74.

537 22. Moe SJ, De Schamphelaere K, Clements WH, Sorensen MT, Van den Brink PJ, Liess
538 M. Combined and interactive effects of global climate change and toxicants on populations
539 and communities. Environmental Toxicology and Chemistry. 2013;32(1):49-61.

540 23. Vinebrooke RD, Cottingham KL, Norberg MS, Dodson SI, Maberly SC, Sommer U.
541 Impacts of multiple stressors on biodiversity and ecosystem functioning: the role of species
542 co-tolerance. Oikos. 2004;104(3):451-7.

543 24. Liess M, Foit K, Knillmann S, Schäfer RB, Liess H-D. Predicting the synergy of
544 multiple stress effects. Scientific Reports. 2016;6:32965.

545 25. Thompson PL, MacLennan MM, Vinebrooke RD. An improved null model for
546 assessing the net effects of multiple stressors on communities. Global Change Biology.
547 2018;24(1):517-25.

548 26. Leuzinger S, Luo Y, Beier C, Dieleman W, Vicca S, Körner C. Do global change
549 experiments overestimate impacts on terrestrial ecosystems? Trends in Ecology & Evolution.
550 2011;26(5):236-41.

551 27. Schäfer RB, Piggott JJ. Advancing understanding and prediction in multiple stressor
552 research through a mechanistic basis for null models. Global Change Biology.
553 2018;24(5):1817-26.

554 28. Darling ES, Côté IM. Quantifying the evidence for ecological synergies. Ecology
555 Letters. 2008;11(12):1278-86.

556 29. Côté IM, Darling ES, Brown CJ. Interactions among ecosystem stressors and their
557 importance in conservation. Proceedings of the Royal Society B. 2016;283(1824):20152592.

30. Gunderson AR, Armstrong EJ, Stillman JH. Multiple stressors in a changing world:
the need for an improved perspective on physiological responses to the dynamic marine
environment. Annual Review of Marine Science. 2016;8:357-78.

561 31. Boyd PW, Brown CJ. Modes of interactions between environmental drivers and
562 marine biota. Frontiers in Marine Science. 2015;2:9.

563 32. Sirami C, Caplat P, Popy S, Clamens A, Arlettaz R, Jiguet F, et al. Impacts of global
564 change on species distributions: Obstacles and solutions to integrate climate and land use.
565 Global Ecology and Biogeography. 2017;26(4):385-94.

33. Harvey BP, Gwynn-Jones D, Moore PJ. Meta-analysis reveals complex marine
biological responses to the interactive effects of ocean acidification and warming. Ecology
and Evolution. 2013;3(4):1016-30.

34. Zhou L, Zhou X, Shao J, Nie Y, He Y, Jiang L, et al. Interactive effects of global
change factors on soil respiration and its components: a meta-analysis. Global Change
Biology. 2016;22(9):3157-69.

Menge BA, Chan F, Dudas S, Eerkes-Medrano D, Grorud-Colvert K, Heiman K, et al.
Terrestrial ecologists ignore aquatic literature: asymmetry in citation breadth in ecological
publications and implications for generality and progress in ecology. Journal of Experimental
Marine Biology and Ecology. 2009;377(2):93-100.

576 36. Knapp S, Schweiger O, Kraberg A, Asmus H, Asmus R, Brey T, et al. Do drivers of
577 biodiversity change differ in importance across marine and terrestrial systems—Or is it just
578 different research communities' perspectives? Science of the Total Environment.
579 2017;574:191-203.

580 37. Van Eck N, Waltman L. Software survey: VOSviewer, a computer program for
581 bibliometric mapping. Scientometrics. 2009;84(2):523-38.

582 38. Christensen MR, Graham MD, Vinebrooke RD, Findlay DL, Paterson MJ, Turner
583 MA. Multiple anthropogenic stressors cause ecological surprises in boreal lakes. Global
584 Change Biology. 2006;12(12):2316-22.

39. Boyd PW, Hutchins DA. Understanding the responses of ocean biota to a complex
matrix of cumulative anthropogenic change. Marine Ecology Progress Series. 2012;470:12535.

588 40. Thompson PL, MacLennan MM, Vinebrooke RD. Species interactions cause nonadditive effects of multiple environmental stressors on communities. Ecosphere.
590 2018;9(11):e02518.

591 41. Kroeker KJ, Kordas RL, Harley CD. Embracing interactions in ocean acidification
592 research: confronting multiple stressor scenarios and context dependence. Biology Letters.
593 2017;13(3):20160802.

594 42. Townsend CR, Uhlmann SS, Matthaei CD. Individual and combined responses of
595 stream ecosystems to multiple stressors. Journal of Applied Ecology. 2008;45(6):1810-9.

596 43. Ormerod SJ, Dobson M, Hildrew AG, Townsend C. Multiple stressors in freshwater
597 ecosystems. Freshwater Biology. 2010;55:1-4.

Hering D, Carvalho L, Argillier C, Beklioglu M, Borja A, Cardoso AC, et al.
Managing aquatic ecosystems and water resources under multiple stress—An introduction to
the MARS project. Science of the Total Environment. 2015;503:10-21.

601 45. Przeslawski R, Byrne M, Mellin C. A review and meta-analysis of the effects of
602 multiple abiotic stressors on marine embryos and larvae. Global Change Biology.
603 2015;21(6):2122-40.

604 46. Borer ET, Seabloom EW, Gruner DS, Harpole WS, Hillebrand H, Lind EM, et al.
605 Herbivores and nutrients control grassland plant diversity via light limitation. Nature.
606 2014;508(7497):517.

607 47. Gruner DS, Smith JE, Seabloom EW, Sandin SA, Ngai JT, Hillebrand H, et al. A
608 cross-system synthesis of consumer and nutrient resource control on producer biomass.
609 Ecology Letters. 2008;11(7):740-55.

48. Russell BD, Connell SD. Origins and consequences of global and local stressors:
incorporating climatic and non-climatic phenomena that buffer or accelerate ecological
change. Marine Biology. 2012;159(11):2633-9.

613 49. Brown CJ, Saunders MI, Possingham HP, Richardson AJ. Managing for interactions
614 between local and global stressors of ecosystems. PloS One. 2013;8(6):e65765.

50. Backhaus T, Faust M. Predictive environmental risk assessment of chemical mixtures:
a conceptual framework. Environmental Science & Technology. 2012;46(5):2564-73.

51. De Laender F. Community- and ecosystem-level effects of multiple environmentalchange drivers: beyond null model testing. Global Change Biology. 2018.

61952.Bray J, Reich J, Nichols S, Kon Kam King G, Mac Nally R, Thompson R, et al.

620 Biological interactions mediate context and species-specific sensitivities to salinity.

621 Philosophical Transactions of the Royal Society B. 2018;374(1764):20180020.

53. Schuwirth N, Dietzel A, Reichert P. The importance of biotic interactions for the
prediction of macroinvertebrate communities under multiple stressors. Functional Ecology.
2016;30(6):974-84.

625 54. Griffen BD, Belgrad BA, Cannizzo ZJ, Knotts ER, Hancock ER. Rethinking our
626 approach to multiple stressor studies in marine environments. Marine Ecology Progress
627 Series. 2016;543:273-81.

55. Van den Brink PJ, Boxall AB, Maltby L, Brooks BW, Rudd MA, Backhaus T, et al.
Toward sustainable environmental quality: Priority research questions for Europe.

630 Environmental Toxicology and Chemistry. 2018;37(9):2281-95.

56. Bruder A, Salis RK, Jones PE, Matthaei CD. Biotic interactions modify multiplestressor effects on juvenile brown trout in an experimental stream food web. Global Change
Biology. 2017;23(9):3882-94.

634 57. O'Gorman EJ, Fitch JE, Crowe TP. Multiple anthropogenic stressors and the structural
635 properties of food webs. Ecology. 2012;93(3):441-8.

636 58. Galic N, Sullivan LL, Grimm V, Forbes VE. When things don't add up: quantifying
637 impacts of multiple stressors from individual metabolism to ecosystem processing. Ecology
638 Letters. 2018;21(4):568-77.

639 59. Griffith GP, Strutton PG, Semmens JM, Fulton EA. Identifying important species that

640 amplify or mitigate the interactive effects of human impacts on marine food webs.

641 Conservation Biology. 2019;33(2):403-12.

60. Gooding RA, Harley CD, Tang E. Elevated water temperature and carbon dioxide
concentration increase the growth of a keystone echinoderm. Proceedings of the National
Academy of Sciences. 2009;106(23):9316-21.

645 61. Bulleri F, Eriksson BK, Queirós A, Airoldi L, Arenas F, Arvanitidis C, et al.
646 Harnessing positive species interactions as a tool against climate-driven loss of coastal
647 biodiversity. PLoS Biology. 2018;16(9):e2006852.

648 62. Piscart C, Webb D, Beisel JN. An acanthocephalan parasite increases the salinity
649 tolerance of the freshwater amphipod *Gammarus roeseli* (Crustacea: Gammaridae). The
650 Science of Nature. 2007;94(9):741-7.

651 63. Kroeker KJ, Micheli F, Gambi MC. Ocean acidification causes ecosystem shifts via
652 altered competitive interactions. Nature Climate Change. 2013;3(2):156.

653 64. Lafferty KD, Holt RD. How should environmental stress affect the population654 dynamics of disease? Ecology Letters. 2003;6(7):654-64.

655 65. Lenihan HS, Micheli F, Shelton SW, Peterson CH. The influence of multiple
656 environmental stressors on susceptibility to parasites: an experimental determination with
657 oysters. Limnology and Oceanography. 1999;44(3):910-24.

658 66. Arnold T, Mealey C, Leahey H, Miller AW, Hall-Spencer JM, Milazzo M, et al.
659 Ocean acidification and the loss of phenolic substances in marine plants. PLoS One.
660 2012;7(4):e35107.

661 67. Schrama M, Barmentlo SH, Hunting ER, van Logtestijn RS, Vijver MG, van
662 Bodegom PM. Pressure-induced shifts in trophic linkages in a simplified aquatic food web.
663 Frontiers in Environmental Science. 2017;5:75.

664 68. Didion M, Kupferschmid A, Wolf A, Bugmann H. Ungulate herbivory modifies the
665 effects of climate change on mountain forests. Climatic Change. 2011;109(3-4):647-69.

666 69. Bruder A, Frainer A, Rota T, Primicerio R. The importance of ecological networks in
667 multiple-stressor research and management. Frontiers in Environmental Science. 2019;7:59.

668 70. Layman CA, Araujo MS, Boucek R, Hammerschlag-Peyer CM, Harrison E, Jud ZR,
669 et al. Applying stable isotopes to examine food-web structure: an overview of analytical tools.

670 Biological Reviews. 2012;87(3):545-62.

671 71. Roslin T, Majaneva S. The use of DNA barcodes in food web construction—terrestrial
672 and aquatic ecologists unite! Genome. 2016;59(9):603-28.

673 72. Ashauer R, O'Connor I, Escher BI. Toxic Mixtures in Time - The Sequence Makes
674 the Poison. Environmental Science & Technology. 2017;51(5):3084-92.

675 73. Debecker S, Dinh KV, Stoks R. Strong delayed interactive effects of metal exposure
676 and warming: latitude-dependent synergisms persist across metamorphosis. Environmental
677 Science & Technology. 2017;51(4):2409-17.

Fitzgerald JA, Katsiadaki I, Santos EM. Contrasting effects of hypoxia on copper
toxicity during development in the three-spined stickleback (*Gasterosteus aculeatus*).
Environmental Pollution. 2017;222:433-43.

681 75. Tran TT, Janssens L, Dinh KV, Stoks R. Transgenerational interactions between
682 pesticide exposure and warming in a vector mosquito. Evolutionary Applications. 2018.

683 76. Bubliy O, Loeschcke V. Correlated responses to selection for stress resistance and
684 longevity in a laboratory population of *Drosophila melanogaster*. Journal of Evolutionary
685 Biology. 2005;18(4):789-803.

586 77. Sikkink KL, Reynolds RM, Cresko WA, Phillips PC. Environmentally induced
changes in correlated responses to selection reveal variable pleiotropy across a complex
genetic network. Evolution. 2015;69(5):1128-42.

689 78. Hua J, Wuerthner VP, Jones DK, Mattes B, Cothran RD, Relyea RA, et al. Evolved
690 pesticide tolerance influences susceptibility to parasites in amphibians. Evolutionary
691 Applications. 2017;10(8):802-12.

692 79. Hoffmann AA, Sørensen JG, Loeschcke V. Adaptation of *Drosophila* to temperature
693 extremes: bringing together quantitative and molecular approaches. Journal of Thermal
694 Biology. 2003;28(3):175-216.

695 80. Goussen B, Price OR, Rendal C, Ashauer R. Integrated presentation of ecological risk
696 from multiple stressors. Scientific Reports. 2016;6:36004.

697 81. Dinh Van K, Janssens L, Debecker S, De Jonge M, Lambret P, Nilsson-Örtman V, et
698 al. Susceptibility to a metal under global warming is shaped by thermal adaptation along a
699 latitudinal gradient. Global Change Biology. 2013;19(9):2625-33.

700 82. Cheng BS, Bible JM, Chang AL, Ferner MC, Wasson K, Zabin CJ, et al. Testing local
701 and global stressor impacts on a coastal foundation species using an ecologically realistic
702 framework. Global Change Biology. 2015;21(7):2488-99.

83. Hättenschwiler S, Miglietta F, Raschi A, Körner C. Thirty years of in situ tree growth
under elevated CO<sub>2</sub>: a model for future forest responses? Global Change Biology.
1997;3(5):463-71.

Payne RJ, Campbell C, Britton AJ, Mitchell RJ, Pakeman RJ, Jones L, et al. What is
the most ecologically-meaningful metric of nitrogen deposition? Environmental Pollution.
2019;247:319-31.

K. Langley JA, Chapman SK, La Pierre KJ, Avolio M, Bowman WD, Johnson DS, et al.
Ambient changes exceed treatment effects on plant species abundance in global change
experiments. Global Change Biology. 2018;24(12):5668-79.

- 712 86. Van den Brink PJ, Choung CB, Landis W, Mayer-Pinto M, Pettigrove V, Scanes P, et
  713 al. New approaches to the ecological risk assessment of multiple stressors. Marine and
- 714 Freshwater Research. 2016;67(4):429-39.
- 715 87. Kreyling J, Schweiger AH, Bahn M, Ineson P, Migliavacca M, Morel-Journel T, et al.
- 716 To replicate, or not to replicate–that is the question: how to tackle nonlinear responses in
- recological experiments. Ecology Letters. 2018;21(11):1629-38.
- 718 88. Boyd PW, Collins S, Dupont S, Fabricius K, Gattuso JP, Havenhand J, et al.
- 719 Experimental strategies to assess the biological ramifications of multiple drivers of global
- 720 ocean change—a review. Global Change Biology. 2018;24(6):2239-61.
- 721